

TRUST OBJECTIVE*

To provide investors with stable cash distributions, payable monthly, with the opportunity for long-term growth and a focus on capital preservation

HIGHLIGHTS

Annualized Return: (since inception)	6.80%				
Distribution:	Paid monthly				

INVESTMENT MANAGER

Centurion Asset Management Inc.

TRUST DESCRIPTION

Centurion Financial Trust ("CFIT") is an income and growth-oriented trust that invests in a diversified portfolio of debt investments that include, but are not limited to, mortgages, opportunistic real estate developments, and corporate debt.

WHY INVEST IN CFIT

- Results-Oriented Targeted annual total return between 7% 12% ⁽¹⁾
- Monthly Income A Distribution Reinvestment Plan ("DRIP") is also available at a 2% discount to NAV.
- Portfolio Diversification Diversified portfolio in real estate and non-real estate debt and investments
- Easy Investment Options Eligible for registered and non-registered accounts

PERFORMANCE RESULTS (Class A Units)

Growth of \$100,000 Invested in CFIT

(since inception, January 27, 2017)

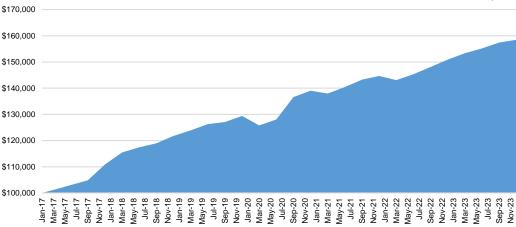
December 31, 2023 \$158,455

TRUST DETAILS*

Fund Type	Mutual Fund Trust
Fund Status	Offering Memorandum
Inception Date	January 27, 2017
Fund AUM	\$37.7 Million As at November 30, 2023
Asset Manager	Centurion Asset Management Inc.
Registered Plan Status	Eligible (RRSP, RRIF, TFSA)
Investment Minimum	\$25,000 (qualified investors)
Minimum Subsequent Investment	\$5,000
Purchases	Monthly
Redemptions	Monthly (30-day notice before redemption date)
Valuations	Monthly
Management Fee	1.5% on Net Asset Value per Annum
Performance Fee	15% with a 7.25% Hurdle Rate

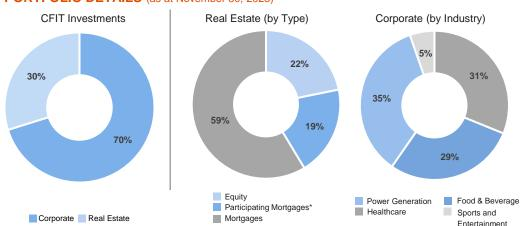
*Refer to Offering Memorandum for full details.

See Page 2 for additional information (Note 1) and full disclosure.



Calendar Retur	ndar Returns 2017		17	2018		2019		2020		2021		2022	2023
CFIT		10.8	9%	9.81	%	6.2	27%	7.	44%	4.05%	5	4.30%	5.03%
Compound Trailing Returns	ΥT	D	1-\	/ear	2-Y	′ear	3-Ye	ar	4-Year	5-Ye	ar	6-Year	Since Inception
CFIT	5.03	3%	5.03%		4.6	.66% 4.4		%	5.19%	5.41	%	6.13%	6.80%

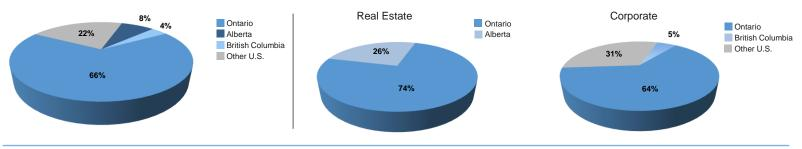
PORTFOLIO DETAILS (as at November 30, 2023)



*Participating Mortgages denote loans which have an equity component.



CFIT INVESTMENTS BY GEOGRAPHY (as at November 30, 2023)



OPPORTUNITIES IN PRIVATE DEBT

- The private debt asset class has grown considerably (post-2008 financial crisis) as traditional bank lending has decreased.
- Mid-market companies have constrained access to capital to fund growth.
- To fill this void, non bank lenders and institutional investors are attracted to private debt as:
 - Returns can outperform some equity and fixed income indices.
 - The asset class has a low correlation with other traditional asset classes.
- The private debt landscape itself is highly fractured into specialized niches with little lending flexibility.
- Centurion has identified that a premium in higher yield and return is received for flexible, tailored financing solutions.

TARGET INVESTMENT LANDSCAPE

Established mid-market businesses and real estate developers in Canada and the United States

- Established businesses with strong management teams
 Operations or developments in sustainable and/or growing markets
- Examples of investment structures and terms
- Financial solutions: Senior secured debt / Second lien debt / Warrants / Royalties / Equity participation
- Financial covenants: Maximum leverage test / Minimum fixed charge
- Size of investments: \$2 million to \$15 million (larger loans subject to syndication)

PURCHASE OPTIONS (FOR ADVISORS ONLY)							
	Deferred Sales Charge (DSC) 5%	Low Load (LL) 3%	Front-end (FE) 0-5% (negotiated with client)	F Class (F) n/a			
Trailer Fee (annual rate %)	50 bps	75 bps	100 bps	n/a			
Redemption Schedule	In year 1: 6.0% 2: 5.5% 3: 5.0% 4: 4.0% 5: 3.0% After year 5: 0.0%	First 18 months: 3.5% Next 18 months: 3.0% After 36 months: 0.0%	Short-term trading fee: 3.0% (if redeemed within 6 months)	Short-term trading fee: 3.0% (if redeemed within 6 months)			
FundSERV Codes	CEN 300	CEN 301	CEN 302	CEN 305			

For more information, please contact:

Centurion Asset Management Inc.

25 Sheppard Ave. West, Suite 1800, Toronto, ON M2N 6S6

P: 416-733-5600 • E: info@centurion.ca • W: www.centurion.ca

NOTES:

THE DECEMBER 31, 2023 RESULTS HAVE BEEN PREPARED BY THE ASSET MANAGER AND ARE UNAUDITED.

(1) The targeted yield and returns disclosed have not been independently verified and have been prepared by Management. The targeted returns are estimates only and actual results may differ.

IMPORTANT INFORMATION: This communication is for information purposes only and is not, and under no circumstances, is to be construed as an invitation to make an investment in Centurion Financial Trust ("CFIT"). Investing in CFIT Units involves risks. There is currently no secondary market through which CFIT Units may be sold and there can be no assurance that any such market will develop. A return on an investment in CFIT Units is not comparable to the return on an investment in a fixed-income security. The recovery of an initial investment is at risk and the anticipated return on such an investment is based on many performance assumptions. Although CFIT intends to make regular distributions of its available cash to Unitholders, such distributions may be reduced or suspended. The actual amount distributed will depend on numerous factors, including CFIT's financial performance, debt covenants and obligations, interest rates, working capital requirements. In addition, the market value of CFIT Units may decline if CFIT is unable to meet its cash distribution targets in the future, and that decline may be material. It is investing and therefore, the stability of the distributions that it receives. There can be no assurance that income tax laws and the treatment of mutual fund trusts will not be changed in a manner which adversely affects CFIT.

PAST PERFORMANCE MAY NOT BE REPEATED. Investing in CFIT Units can involve significant risks and the value of an investment may go down as well as up. There is no guarantee of performance. An investment in CFIT is not intended as a complete investment program and should only be made after consultation with independent investment and tax advisors. Only investors who do not require immediate liquidity of their investment should consider a potential purchase of Units. The risks involved in this type of investment may be greater than those normally associated with other types of investments. Please refer to the CFIT Offering Memorandum for a further discussion of the risks of investing in CFIT.